

ZEST

ZEST NORTH AMERICA PAIRS RELATIVE

An all-weather strategy, with positive carry and embedded convexity

Fund Manager: PASQUALE CORVINO

Morningstar Rating[™]: 4 Stars ★★★★

Quantalys Rating: 5 Stars $\star \star \star \star$

CFS Rating: 4 Stars $\star \star \star \star$

Awards: the Hedge fund Journal, BarclayHedge, NilssonHedge, CFS Rating, MondoAlternative

Zest SA Via Greina 3 6900 Lugano, Switzerland +41 91 910 30 10

info@zest-management.com

zest-management.COM



Marketing communication for professional investors

the hedge fund journal UCITS Hedge Awards 2020

Equity Market Neutral – US Best Performing Fund in 2019 Best 1 Year Sharpe Zest North America Pairs Relative

UCITS Hedge Awards 2021 Equity Market Neutral 108 Best Performing Fund over 2 and 3 Year Periods Zest North America Pairs Relative Fund (ZEST) the hedge fund journal UCITS Hedge Awards 2022 Equity Market Neutral – US Best Performing Fund over 3 and 4 Year Zest North America Pairs Relative Fund the hedge fundjournal UCITS Hedge Awards 2023

Equity Market Neutral US Best Performing Fund over 4 and 5 years Runner Up Zest North America Pairs Relative Fund

ZEST NORTH AMERICA PAIRS RELATIVE

est North / BarclayH

April 2023

Marketing Materia

Zest North America Pairs Relative is an actively Managed Equity Market Neutral Fund based on a unique strategy. Portfolio is made up of diversified Single Stock L/S positions as well as Index Relative Value Strategies. Innovative hedging process exploits continuous time decay cliff combining vertical and calendar spreads.

BarclayHedg

ASSET MANAGEMENT SICAV

st North Ar

BarclayHed

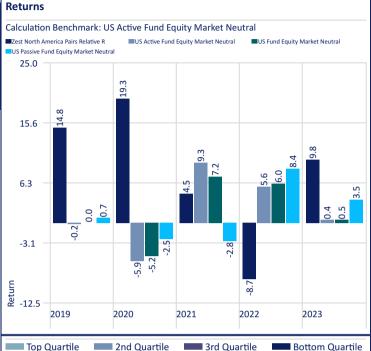
"An all-weather strategy, with positive carry and embedded convexity"

E S

Ζ

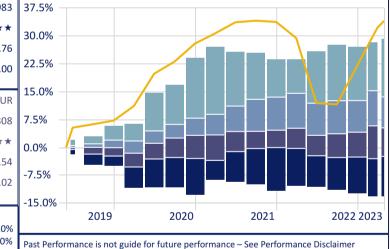
BarclayH

Name	Zest North America Pairs Relative R	1
Manager Name	Pasquale Corvino	
ISIN	LU1216084993	
Morningstar Category	EAA Fund Equity Market Neutral EUR	
Morningstar Rating Overall	****	
Fund Size	44′247′175€	
NAV (Mo-End)	1'102.98	
Total Ret YTD (Mo-End)	9.80	
Total Ret Annlzd 3 Yr (Mo-End)	5.24	5
Std Dev 3 Yr (Mo-End)	12.90	Raturn
Sharpe Ratio 3 Yr (Mo-End)	0.47	
Sortino Ratio 3 Yr (Mo-End)	0.72	
Name	Zest North America Pairs Relative R USD	-
ISIN	LU1532291983	3
Morningstar Rating Overall	****	3
NAV (Mo-End)	121.76	ľ
Total Ret YTD (Mo-End)	10.00	2
Name	Zest North America Pairs Relative I EUR	1
ISIN	LU1216084308	7
Morningstar Rating Overall	****	0
NAV (Mo-End)	1'268.54	
Total Ret YTD (Mo-End)	10.02	-7
		-1
Fees Structure Performance Fees (HWM)	20%	
Subscription/Redemption	up to 3%/0%	Pa

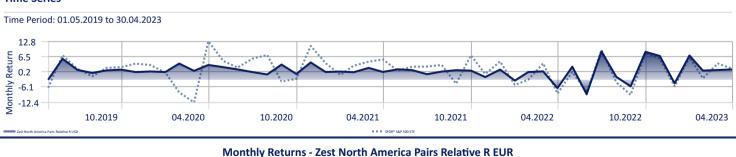


Top Quartile 2nd Quartile





Time Series



Feb Jan Mar Apr Mav Jun Jul Aug Sep Oct Nov Dec YTD 2017 -0.75 -1.48 0.01 -1.20 -2.17 -0.08 -1.00 -1.00 -0.42 -1.07 0.85 -0.58 -8.57 -0.38 0.59 2018 -0.09 -1.27 -1.18 -0.33 1.96 -0.37 2.53 -0.59 -6.31 2.58 -12.51 -15.74 2019 8.99 1.07 -3.30 5.33 -0.50 0.90 -0.13 0.15 14.75 0.73 -0.27 0.80 2020 -0.05 3.43 0.26 3.46 2.57 1.59 0.26 -0.94 3.44 -0.54 4.42 0.08 19.32 1.22 2.15 2021 0.28 0.02 1.82 0.14 0.91 -0.81 0.28 0.87 0.68 -1.90 1.00 4.54 -3.48 0.09 0.16 -6.14 -8.74 2022 -6.61 -9.36 8.45 -2.04 8.11 6.38 -4.89 2023 6.70 0.58 0.90 1.40 9.80

Zest North America Pairs Relative R EU Equity Market Neutral For the year of 2020 - Ranked by Net Return BARCLAYH





Returns

Source Data: Total Return

	1 Month	YTD	1 Year	3 Years
Zest North America Pairs Relative R	1.40	9.80	10.88	16.55
Zest North America Pairs Relative R USD	1.20	10.00	13.56	18.23
US Active Fund Equity Market Neutral	0.34	0.41	2.83	14.36
US Fund Equity Market Neutral	0.53	0.50	3.03	11.43
US Passive Fund Equity Market Neutral	3.14	3.54	6.87	0.93

	Top Holdings - Zest North An	nerica Pairs R	elative R
	Portfolio Date: 31.03.2023		
%		Style Box Azionaria	
31.0			
17.9	Alphabet Inc Class A		Communicati
16.2	Starbucks Corp		Consur
11.5	Electronic Arts Inc		Communicati
10.6	D.R. Horton Inc		Consur
5.8	Delta Air Lines Inc		
3.2			
3.1	·		
0.4			
0.2	Baidu Inc ADR		Communicati
0.2	Alibaba Group Holding Ltd ADR		Consur
100.0	Booking Holdings Inc		Consur
	31.0 17.9 16.2 11.5 10.6 5.8 3.2 3.1 0.4 0.2 0.2	%31.017.9Alphabet Inc Class A16.2Starbucks Corp11.5Electronic Arts Inc10.6D.R. Horton Inc5.8Delta Air Lines IncUnitedHealth Group Inc3.1FedEx Corp0.40.2Alibaba Group Holding Ltd ADR	% Style 31.0 Alphabet Inc Class A 17.9 Alphabet Inc Class A 16.2 Starbucks Corp 11.5 Electronic Arts Inc 10.6 D.R. Horton Inc 0.7 Delta Air Lines Inc 11.5 Electronic Arts Inc 10.6 D.R. Horton Inc 10.7 Delta Air Lines Inc 10.8 Delta Corp 10.4 FedEx Corp Baidu Inc ADR Baidu Inc ADR 0.2 Alibaba Group Holding Ltd ADR

	Style Box Azionaria	Sector	Portfolio Weighting %
Alphabet Inc Class A	Co	mmunication Services	3.45
Starbucks Corp		Consumer Cyclical	2.53
Electronic Arts Inc	Co	mmunication Services	2.08
D.R. Horton Inc		Consumer Cyclical	2.03
Delta Air Lines Inc		Industrials	1.99
UnitedHealth Group Inc		Healthcare	1.97
FedEx Corp		Industrials	1.76
Baidu Inc ADR	Co	mmunication Services	1.73
Alibaba Group Holding Ltd ADR		Consumer Cyclical	1.70
Booking Holdings Inc		Consumer Cyclical	1.65

Attribution Detail Active Return Time Period: 01.04.2023 to 30.04.2023 Time Period: 01.02.2023 to 30.04.2023 0.20 0.10 **Basic Materials** 0.00 Communication Services -0.10 Consumer Cyclical -0.20 **Consumer Defensive** -0.30 -0.40 Energy -0.50 **Financial Services** -0.60 Healthcare -0.70 Active Return Industrials -0.80 -0.90 -1.00 Real Estate Financial Zest North America Pairs Relative R US Passive Fund Market Neutral US Active Fund Equity Market Neutral

US Passive Fund Equity Market Neutral Holdings-Based Style Map Giant $oldsymbol{O}$ Large 0 Mid Small Micro Deep-Val Core-Val Core Core-Grth High-Grth

31.03.2023 • EAA Fund Equity Market Neutral EUR

31.03.2023

1	Real Estate Fechnology Jtilities	-3.0	-2.0		-1.0	0.0	1.0
6	Common Holding	s					
				1	2	3	4
1	Zest North Ameri	ca Pairs Relativ	ve R	1.00			
2	2 SPDR [®] S&P 500 E	TF		0.15	1.00		
3	8 Morningstar EU C	au Gbl Tgt Allo	oc NR EUR			1.00	
4	US Fund Equity M	arket Neutral		0.02	0.00		1.00
P	1.00 to 0.80	0.80 to 0.60	■0.60 to	0.40	0.40 to 0.2	0.20	0 to 0.00
	0.00 to -0.20	0.20 to -0.40	-0.40 to	o -0.60	-0.60 to -0	.80 0.8	0 to -1.00

• Zest North America Pairs Relative R

BarclayHedge #1 2015/001/002/002/002/002/002/002/002/002/002	BarclayHedge # 1 Zent North North Statistics A	BarclayHedge and TOP 10
--	--	--

NORTH AMERICA PAIRS RELATIVE						
ISIN	Class	Currency	Man. fee	Perf. fee	Net TER*	Min. investment
LU1216084308	Class I Institutional Shares	EUR	0.90%	20.00%	1.37%	EUR 100,000
LU1216084993	Class R Retail Shares	EUR	1.50%	20.00%	2.00%	EUR 1,000
LU1532291801	Class I-USD Institutional Shares	USD	0.90%	20.00%	**	USD 100,000
LU1532291983	Class R-USD Retail Shares	USD	1.50%	20.00%	2.38%	USD 1,000
LU2510449965	Class I-CHF Institutional Shares	CHF	0.90%	20.00%	**	CHF 100,000
LU2510450112	Class R-CHF Retail Shares	CHF	1.50%	20.00%	**	CHF 1,000
						**active for less than 12 month

DISCLAIMER

ZEST SA

ZEST SA is an asset manager based in Lugano and regulated by the Swiss Financial Market Supervisory Authority, FINMA. ZEST SA performs its financial activities solely in Switzerland, where it holds all the requested authorizations.

ZEST Asset Management SICAV

The document contains information on ZEST Asset Management SICAV, an umbrella fund, created under Luxembourg law, organised as a "société d'investissement à capital variable" under Part I of the Luxembourg 17 December 2010 on undertakings for collective investment, authorised and regulated by the Luxembourg supervisory authority (Commission de Surveillance du Secteur Financier – "CSSF"). Luxembourg Registered number RCS B 130156.

ZEST Asset Management SICAV Limited access to investors in / from Luxembourg / Italy / Spain / Switzerland

ZEST Asset Management SICAV is registered for public sale in Luxembourg / Italy / Spain and Switzerland. Therefore, the information on the present document is reserved for investors in / from Luxembourg / Italy / Spain and Switzerland and refers to both qualified and nonqualified investors. The Fund's prospectus, the KIIDs, its articles of incorporation as well as the most recent financial reports can be downloaded free of charge on www.zestfunds.com. Investors have to consider only the information / documents which refer to the country of their domicile.

The Fund has been registered with Swiss Financial Market Supervisory Authority (FINMA) for distribution in and from Switzerland. FundPartner Solutions (Suisse) SA, Route des Acacias 60, CH1211 Geneva 73 has been appointed as Representa[®] ve Agent and Banque Pictet & Cie SA, Route des Acacias 60, CH1211 Geneva 73 as Paving Agent.

The Fund is distributed in Switzerland by ZEST SA and in the other countries only by the licensed distributors indicated in this document and on www.zestfunds. com. KIIDs are produced and made available to investors, free of charge, translated in the relevant reference language of each country where each subfund is registered for sale.

No distribution, no offer, no solicitation, no advice

The information and opinions contained in this document are of purely informative nature and shall in no way constitute an invitation, offer, recommendation, advice or inducement to buy or to sell, to apply for or to subscribe to securities, financial instruments, financial or investment products or services, nor persuasion to effect transaction. The Fund is not liable for this report under any circumstances. This marketing communication is distributed by the Fund or authorised distribution agencies for information purposes only and does not constitute an offer to subscribe for shares of the Fund. Subscriptions of the Fund, an investment fund under Luxembourg law (SICAV), should in any event be made solely on the basis of the current offering prospectus, the Key Investor Information Document ("KIID"), the articles of incorporation and the most recent annual or specialist

No guarantee

Every care has been takenin preparing the content of this document; however, ZEST SA cannot guarantee that the content is always correct, accurate, complete, reliable or up to date. ZEST SA is not obliged to correct information that is no longer up to date from this document or to explicitly identify it as such.

No liability

In no circumstance whatsoever including negligence may the Fund, Zest SA, its directors or any employee be held liable for loss or damage of whatsoever type, whether direct or consequential, deriving from the use of this document.

Information regarding investment risks – PERFORMANCE DISCLAIMER

Past performance is not a guide to future performance. The performance data does not take into account of the commissions and costs incurred on the issue and redemption of units. The value of investments and any income is not guaranteed and can go down as well as up and may be affected by exchange rate fluctuations. this means that an investor may not get back the amount invested. Index returns assume reinvestment of dividends and capital gains and unlike fund returns do not reflect fees or expenses.

Investing in financial products involves risks, including in particular those associated to market fluctuatins as well as the inherent risk of every product type. Investments may also be affected by changes to the rules and regulations governing exchange controls or taxation, including withholding tax, or by changes to economic and monetary policies. Future performance is subject to taxation which depends on the personal situation of each investor and which may change in the future. The possible investment in securities must be independently assessed on the basis of the Prospectus of the financial instrument and the suitability of the financial instrument with the specific characteristics of each investor.

Sustainability Factors - Information and Disclosure

For the purposes of Ar@cle 7(2) of SFDR, the Management Company confirms in relation to the Company and each Compartment that it does not consider the adverse impacts of investment decisions on sustainability factors at the present time. Sustainability factors are defined by SFDR as environmental, social and employee matters, respect for human rights, anticorruption and antibribery matters. The main reasons for which the Management Company is currently not considering adverse impacts is the absence of clear regulatory guidance, sufficient data and data of a sufficient quality to allow the Management Company to define material metrics for disclosure.

Copyright

Unless otherwise provided, all the content of this document is covered by Copyright. All the rights pertain to ZEST SA. The material set forth herein is freely accessible for the sole purpose of consultation. Every reproduction of the material, even if only partially, in any form, written and/or electronic, is solely allowed upon prior explicit consent granted by ZEST SA

More Information

More information can be found on www.zestmanagement.com, www.zestfunds.com or contacting us at info@zestmanagement.com.

You can obtain a summary of investors rights to the following link: hlps://www.group.pictet/media/sd/176b100ab205a6e6aef82b0250138f889675b903